## **Tri-Proof Lights**

Tri-Proof Lights are robust and stylish, designed to withstand impacts, dust, and water, making them suitable for tough environments like factories and garages, as well as residential areas like stairwells and hallways.

## FEATURES

• Water-proof (IP66), dust-proof, pressureproof (IK10)

• Luminous Efficacy (LPW): 110–120

• Excellent heat dissipation

• 50,000 hours life

• Available in 4 ft. length / 40W version

- savings
- Vandal resistant

• Energy efficient: Up to 80% energy

- cETLus listed • 5 years limited warranty
- - Warehouses and factories

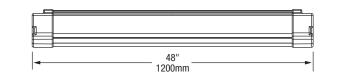
• Railway, bus and subway stations

- Supermarkets
- Schools



SL66 - 4FT - 40W - XX Tri-Proof Light

DIAGRAM

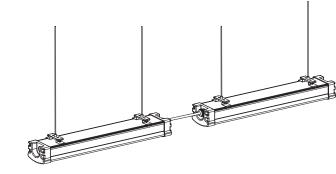


SPECIFICATIONS		
Product Code	SL66-4FT-40W-40	
Electrical	Input Voltage	100–240V/277V
	Power Efficiency	90%
Specs	Colour Temperature	4000K
	CRI	80+
	Efficacy	110–120LM/W
	Dimmable	Νο
	Beam Angle	120°
LED	Туре	High brightness SMD2835
	Life Span	50,000 Hours
Design	Dimensions (Inches)	48 x 3.7 x 2.7"
	Dimensions (Millimeters)	1200 x 94 x 69mm
	Operating Temperature	-22°F to 113°F (-30°C to 45°C)
	Approved Location	Indoor/Outdoor
	Mounting	Ceiling via brackets
Warranty	5 years	
Approvals	cETLus	

NOTE: Each fixture ships with two strain relief connectors.

## Surface Ceiling Mounting (Standard)







APPLICATIONS

• Parking garages


• Exhibition halls

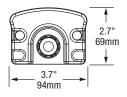
Tunnels

Airports

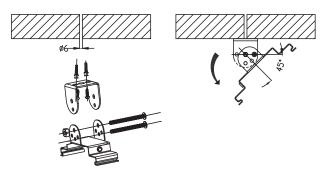








Swivel Mount Kit (Part# SL66-AD-MC) Sold Separately



Suspended Mounting (Suspension Kit - Part# SI66-Sus-Kit) Sold Separately

